

Little Crow Solar Park, Scunthorpe

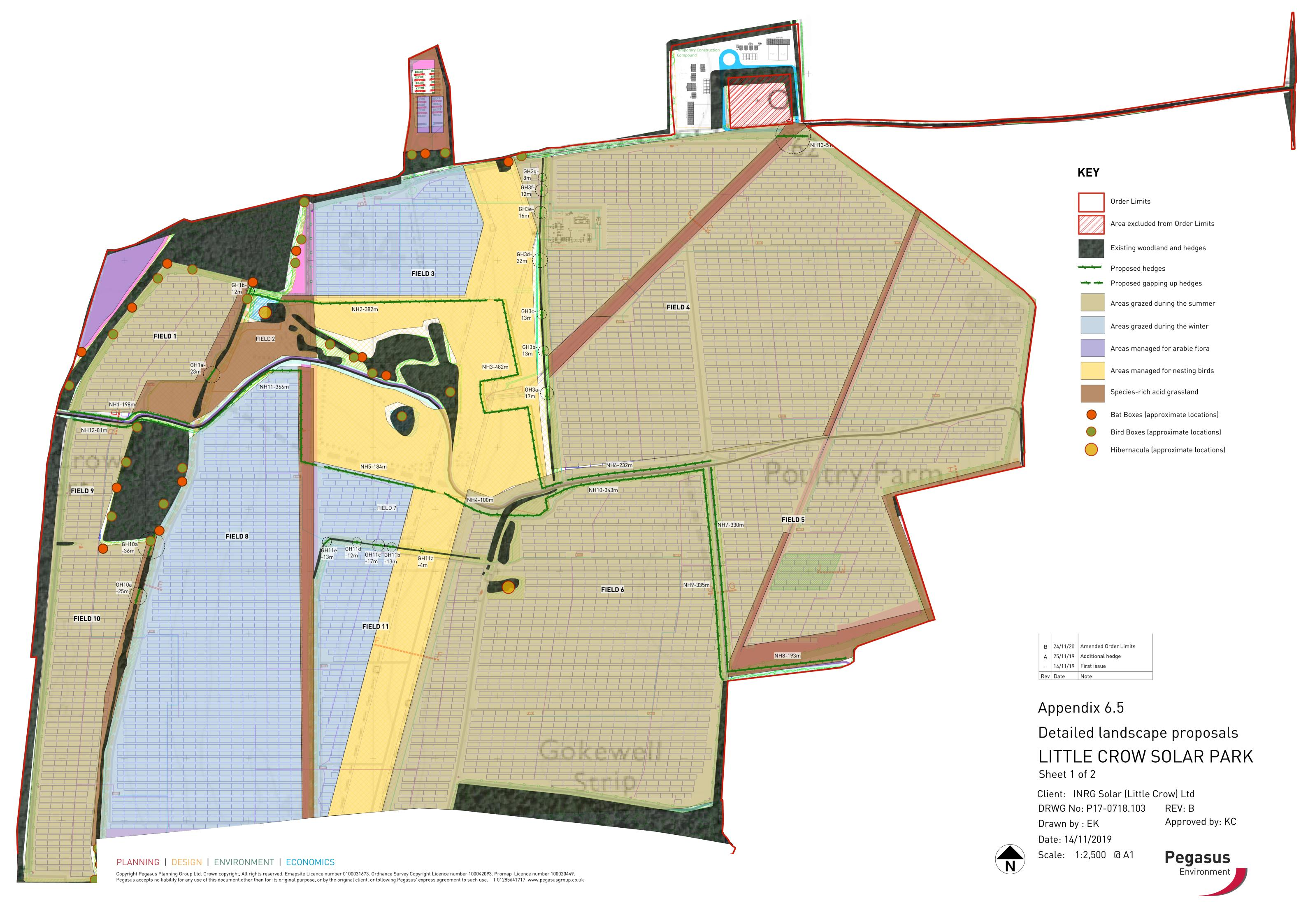
## **ENVIRONMENTAL STATEMENT: TECHNICAL APPENDICES**

**APPENDIX 6.5** 

**DETAILED LANDSCAPE PROPOSALS** 

Revision: Submission
APFP Reg: PINS
Reference: Submission
5(2)(a)
EN010101

Author: Pegasus Group
Date: November 2020

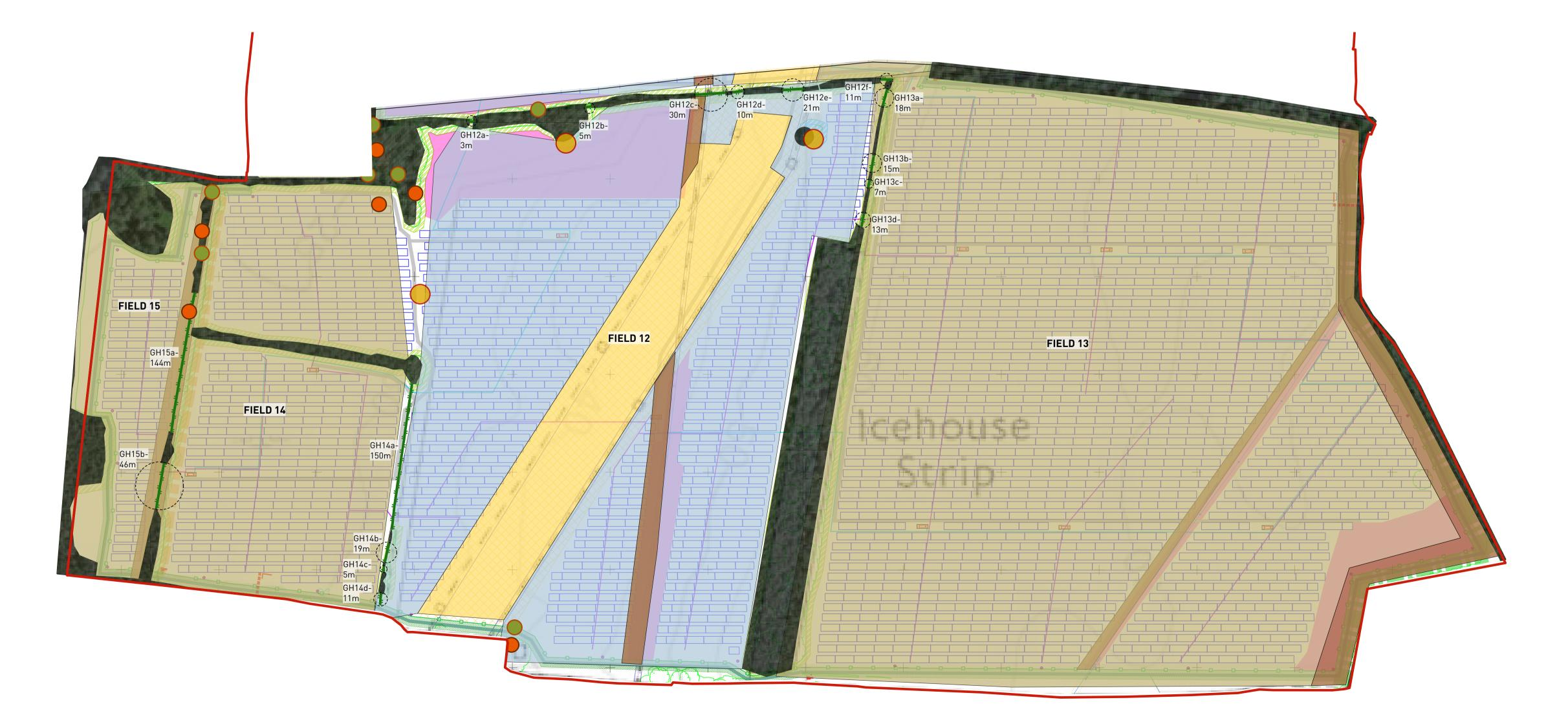


HEDGE GAPPING UP	ID	Cs	Cm	Ca	la	Ps	Ee	Rc	Length m
planted at 5/lm									
FIELD 1	GH1a	6	58	12	12	17	2	6	23
	GH1b	3	30	6	6	9	1	3	12
FIELD 3	GH3a	4	43	9	9	13	1	5	17
	GH3b	3	33	7	7	10	1	3	13
	GH3c	3	33	7	7	10	1	3	13
	GH3d	6	55	11	11	17	1	6	22
	GH3e	4	40	8	8	12	1	4	16
	GH3f	3	30	6	6	9	1	3	12
	GH3g	2	20	4	4	6	1	2	8
FIELD 10	GH10a	9	90	18	18	27	2	10	36
	GH10b	6	63	13	13	19	2	7	25
FIELD 11	GH11a	1	10	2	2	3	0	1	4
	GH11b	3	33	7	7	10	1	3	13
	GH11c	4	43	9	9	13	1	5	17
	GH11d	3	30	6	6	9	1	3	12
	GH11e	3	33	7	7	10	1	3	13
FIELD 12	GH12a	1	8	2	2	2	0	1	3
	GH12b	1	13	3	3	4	0	1	5
	GH12c	8	75	15	15	23	2	8	30
	GH12d	3	25	5	5	8	1	3	10
	GH12e	5	53	11	11	16	1	6	21
	GH12f	3	28	6	6	8	1	3	11
FIELD 13	GH13a	5	45	9	9	14	1	5	18
	GH13b	4	38	8	8		1	4	15
	GH13c	2	18	4	4	5	0	2	7
	GH13d	3	33	7	7		1	3	13
FIELD 14	GH14a	38	375	75	75	113	10	40	150
	GH14b	5	48	10	10	14	1	5	19
	GH14c	1	13	3	3	4	0	1	5
	GH14d	3	28		6		1	3	11
FIELD 15	GH15a	36	360	72	72			38	144
	GH15b	12	115	23	23	35	3	12	46

NATIVE HEDGE	ID	Cs	Cm	Ca	la	Ps	Ee	Rc	Length m
planted at 5/lm	NH1	50	495	99	99	149	13	53	198
	NH2	96	955	191	191	287	25	102	382
	NH3	121	1205	241	241	362	32	129	482
	NH4	25	250	50	50	75	7	27	100
	NH5	46	460	92	92	138	12	49	184
	NH6	58	580	116	116	174	15	62	232
	NH7	83	825	165	165	248	22	88	330
	NH8	48	483	97	97	145	13	51	193
	NH9	84	838	168	168	251	22	89	335
	NH10	86	858	172	172	257	23	91	343
	NH11	92	915	183	183	275	24	98	366
	NH12	20	203	41	41	61	5	22	81
	NH13	13	128	26	26	38	3	14	51

## GAP HEDGE & NATIVE HEDGE SPECIES TOTALS planted at 5/lm

TOTAL NO	Abbrv.	Species	Common name	Age + Times Transplant	Height cm	Percentag
1010	Cs	Cornus sanguineum	Dogwood	1+1	40-60	5%
10103	Cm	Crataegus monogyna	Hawthorn	1+1	40-60	50%
2021	Ca	Corylus avellana	Hazel	1+1	40-60	10%
2021	la	llex aquifolium	Holy	2L C	30-40	10%
3031	Ps	Prunus spinosa	Blackthorn	1+1	40-60	15%
269	Ee	Euonymus europaea	Spindle	1+1	40-60	5%
1078	Rc	Rhamnus cathartica	Purging buckthorn	1+1	40-60	5%



## PLANNING | DESIGN | ENVIRONMENT | ECONOMICS

## LANDSCAPE SPECIFICATION

## See accompanying Landscape & Ecological Management Plan for further detail.

### Native Hedgerow Mix

Hedgerow trenches shall be dug 450mm wide x 450mm depth the base of which shall be broken up before returning the approved topsoil backfill mixture to the trench at the rate of one part compost to two parts topsoil. Plants to be planted at 5 per linear metre in a double staggered row. All stock shall be planted to the root collar and well firmed in place. After planting a 50mm layer of approved compost fine bark (nominal size 1-10mm) shall be spread over the whole hedge area (1m wide). On completion all hedge plants shall be thoroughly watered in. Hedges to be protected from rabbit damage by rabbit proof fencing or individual spirals/shrub guards as appropriate.

## Species Rich Grass and Wildflower Mixes

On the completion of construction, a grassland seed mix will be sown in the majority of existing arable fields, which are outside arable plant areas and easements to be sown with the acid grassland mixture.

The seed mix chosen will reflect the soil conditions of the site and species present in the local area and should be locally sourced if possible. A company such as Habitat Aid will be appointed to complete soil tests and source an appropriate seed mix for the ground conditions. Prior to sowing, the seed mix will be agreed with the LPA once the landscape contractor has been appointed. The seed mix will contain a minimum of 10 grass and/or herbaceous species.

Prior to seeding, the ground will be harrowed and rolled, using a tine harrow in order to avoid damaging underground wiring. However, if there are any areas which have suffered high soil compaction, for instance due to heavy machinery being deployed, additional remedial works may be required to ensure the soil structure is suitable for subsequent sowing. If such a requirement arises, caution should be exercised to ensure newly installed underground services are not damaged during such operations.

Seeding will take place in spring (late March to May) or autumn (August or September) following completion of construction, and be broadcast by machine (including fertiliser spreader, slug pellet applicator, grass seed box) and rolled where possible. The gaps between strings of panels are to be wide enough to accommodate a tractor travelling between them for cultivation, sowing and rolling purposes. In areas where a machine is unable to access, such as far underneath panels, seeding in these areas will be broadcast

If there is an abundance of annual or perennial weeds within areas to be seeded then consideration may be given to the treatment of these areas with a glyphosate non-residual herbicide prior to the preparation of the ground (harrow and rolling) and subsequent

Any areas of bare ground created during the construction stage within existing grassland areas (for instance in the three southwestern most fields) will be reseeded as soon as possible post construction to ensure injurious or ruderal weeds do not establish. A diverse wildflower seed mix, including yellow rattle Rhinanthus minor, will be used in order to increase the diversity of the grassland

## **MAINTENANCE**

### See accompanying Landscape & Ecological Management Plan for further detail.

All hedgerows shall be maintained weed free and any loose plants re-firmed. All canes and spirals where employed shall be regularly checked and adjusted or replaced as required. All hedge lines shall be regularly watered in times of drought to field capacity and shall receive an application of slow release fertiliser at the end of each season for 5 years. Mulch shall be regularly topped up to original levels. All new and existing hedge lines shall be allowed to grow up to a minimum of 3m high and maintained at 3m+. Any plants that fail to thrive shall be replaced with stock to the original specification. (Materials to be assessed in September each year for 5 years)

## Species Rich Grass and Wildflower Mix

Once established, the grassland areas under the panels will largley be maintained by grazing. For more details and specific details relating to the areas managed for nesting birds, acid grasland and arable flora see the LEMP.

months). Containerised and rootballed stock to be employed when necessary as

Bare root plants specified for planting during planting season only (i.e. winter)

- No cultivation should be undertaken in wet/waterlogged conditions or after heavy
- Imported topsoil to accord with BS3882;
- Supplying nurseries shall be registered under the HTA Nursery Certification
- Scheme, and plant material should be of certified British provenance; All plants shall be packed and transported in accordance with the Code of Practice
- for plant handling as Published by The Committee for Plant Supply and Establishment (CPSE);
- All plant material to conform with BS:3936 and BS:4428;
- Planting operations to be undertaken during appropriate climatic conditions to avoid wet/waterlogged or frost bound soil conditions, frosts, droughts or during periods of excessive cold drying winds.

- All bare root planting to be undertaken during the planting season November March. (All ground cultivations to be undertaken under suitable conditions).
- Seeding works and cultivation to be undertaken in the late summer to mid autumn
- Any replacement planting required during the initial maintenance period is to be undertaken during the planting season, (November to March).

## **KEY**

Order Limits

Area excluded from Order Limits

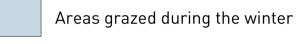
Existing woodland and hedges

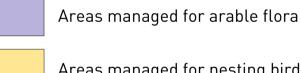
Proposed hedges

Proposed gapping up hedges



Areas grazed during the summer





Areas managed for nesting birds



Species-rich acid grassland



Bat Boxes (approximate locations)



Bird Boxes (approximate locations) Hibernacula (approximate locations)



## Appendix 6.5

14/11/19 First issue

Rev Date Note

# Detailed landscape proposals

# LITTLE CROW SOLAR PARK

Sheet 2 of 2

Client: INRG Solar (Little Crow) Ltd DRWG No: P17-0718.104 REV: B

Drawn by : EK Date: 14/11/2019

Scale: 1:2,500 @ A1

Approved by: KC





